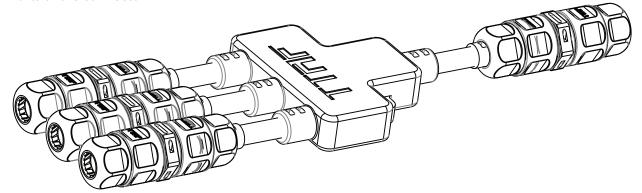
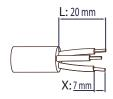
Important Note:

These instructions are for use of trained electricians only, describing how to mount 1x3 pole field assembly waterproof connector. You can find technical information at www.ttaf.com.tr or you can call us from 00 902128558220 (10 line).

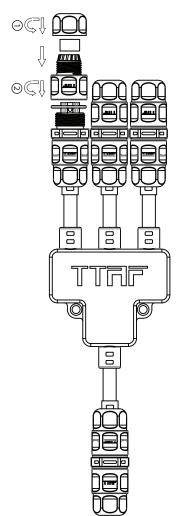
1) Parts of the connector



2) Outer sheath strip max L(mm) Insulation strip length X(mm)



4) Push and turn connector parts



3) Tightening torgue 0,5Nm Cross-Slotted head screwdriver DIN ISO 8764

